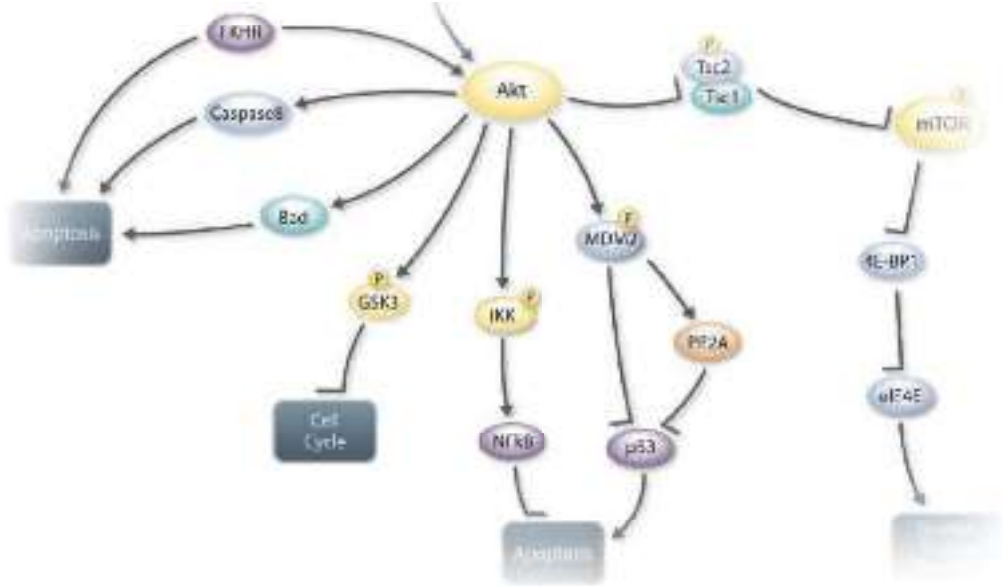



# RabMabs<sup>®</sup> = Better **AKT** Antibodies



- High quality antibodies to Akt and related proteins
- Validated in WB, IHC, IF, IP and FACS
- Over 7000 antibodies and counting

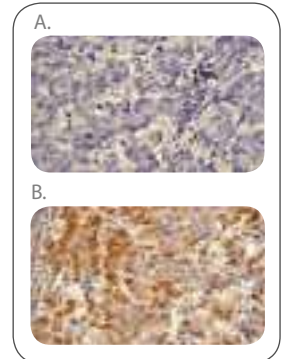
At Epitomics, we provide a wide range of high quality antibodies to Akt and related proteins. Using our patented Rabbit Monoclonal Antibody (RabMab<sup>®</sup>) technology, we have developed a collection of high quality Akt specific antibodies. Each Akt specific RabMab offers superior antigen recognition of the rabbit immune system and the specificity of a monoclonal antibody.

Find out more @ [www.epitomics.com/akt](http://www.epitomics.com/akt)



**Akt1 Phospho (pT450)**

Western blot analysis on NIH/3T3 cell lysate using anti-Akt1 Phospho (pT450) RabMab (cat. #3188-1). Cells were either (A) untreated or (B) treated with Lambda Phosphatase.



**Akt1 Phospho (pS473)**

Immunohistochemical staining of human cervical carcinoma tissue using anti-Phospho-Akt1 (pS473) RabMab (cat. # 2118-1). Tissue was (A) phosphatase treated and (B) untreated.